

Seamless glazing Windows, doors and bi-folds

lumi

Your perfect house should reflect you, your world, and how you choose to live in it. See your living space in the best light possible with a brand new style of glazing. Minimalist wall to wall glass that brings a new level of brightness to every aspect of your home.




Lumi is a groundbreaking new range of customisable, matching frameless windows, bi-folds and doors from Apeer. With their completely flat, uninterrupted profile, these radically styled windows bring a wall of light to your home.

Hidden under the ceramic colour lies the secret to Lumi's strength - energy efficient triple glazing that has been structurally bonded to an internal core of high strength, glass-fibre reinforced profiles. This intelligent piece of engineering is the first of its kind on the market, bringing all the design benefits of frameless glazing with all the strength, security and internal styling of more traditional windows and doors.





Apeer









External Finishing.

External Colours Available


White

Cream

every effort has beer reproduce the Lumi urs. Ho ts will give ris A subtle band of ceramic colour has been fused at extremely high temperature to the glass inside the glazing unit. Available in eight different finishes, all colours are protected from the elements reducing the possibility of fading over time. Plus, no external frames mean that maintenance and cleaning are every bit as minimal as the styling.









Window L5 Picture with side opener

U-value = 0.8090 w/m²k, 2200mm x 1300mm (Soft coat and argon gas filled).

For **external** finishes see page 9 See p For **internal** finishes see page 19 Wind

See page 15 for all available Window Combinations







Window L8 Picture with two side openers

U-value = 0.8957 w/m²k, 2200mm x 1300mm (Soft coat and argon gas filled).

For **external** finishes see page 9 Se For **internal** finishes see page 19 W

See page 15 for all available Window Combinations



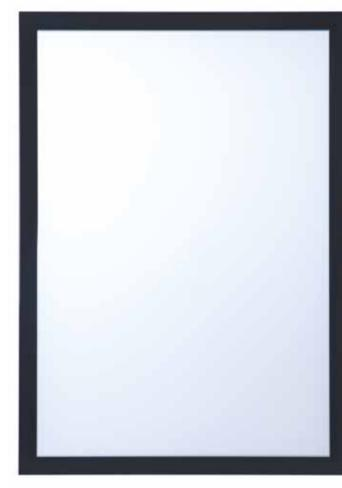


Window L7 Picture with two top openers

U-Value = 0.8781 w/m²k, 2200mm x 1300mm (Soft coat and argon gas filled).

For external finishes see page 9See page 15 for all availableFor internal finishes see page 19Window Combinations





Window L1

Picture window with no opener

U-value = 0.7291 w/m²k, 1300mm x 1800mm (Soft coat and argon gas filled).


For **external** finishes see page 9 For **internal** finishes see page 19 See page 15 for all available Window Combinations

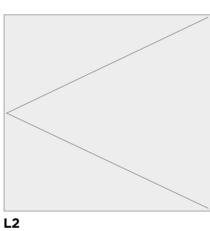


Window Combinations

The Lumi Windows are available in various combinations.

All window combinations are available in a variety of sizes and are custom made for your home.







Window L6

French style openers left & right

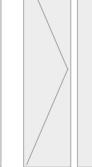
U-value = 0.9169 w/m²k, 1300mm x 1800mm (Soft coat and argon gas filled).

For **external** finishes see page 9 For **internal** finishes see page 19

See page 15 for all available Window Combinations


L4

L7



L5








Internal Finishing.

A consistent, high quality finish of architectural detailing can have a surprising impact on the overall success of an interior. Lumi is one of the only wood or PVC alternatives with an interior finish that can be matched across the trims, window boards and sills of all the windows, doors and bi-folds in your home. Available in a choice of eight styles, four of which are convincing and subtle wood grain finishes, Lumi is the simple way to upgrade your home interiors.





<< An interior finish that can be matched across the trims, window boards and sills.

Internal Colours Available

White

Cream



Every effort has been made to reproduce the Lumi colours. However, printing constraints will give rise to some colour deviation.

Siena





















Swamp Oak

Energy Efficiency.

Lumi has been designed to conserve energy and withstand even the most extremes of weather. With a state of the art 50mm insulated triple glazed unit, an 80mm draught free double rebate system with a triple gasket seal as standard, Lumi windows are among the most energy efficient on the market.



\$



6mm Kitemarked low iron extra clear toughened glass. 4mm Kitemarked toughened glass. Triple glazed insulated glass unit. Exterior grade Renolit foil. Authentic timber finish with no maintenance. Highly polished edge. Ceramic colour border. Fused in toughening furnace at 700°C. High strength structural adhesive. Edgetech warm edge Super Spacer with built in energy saving. Glass-fibre profile. Exceptionally strong and durable with low thermal conductivity. Triple gasket seal for excellent thermal performance and noise reduction. Double rebate stormproof design. Foam insulation for extra energy efficiency.

The 50mm triple glazing is made from 6-4-4 toughened glass, insulating the home against both cold and noise. The flush glazing completely hides the glass-fibre double rebate stormproof frame, offering exceptional U-values and unparalleled weather protection. We can also supply this triple glazed unit with two panes of low emissivity glass filled with argon gas for enhanced energy efficiency.



Security.

Top of the range glazing requires top of the range security, which is why we have invested in the Winkhaus high security lock with completely concealed hinges. These heavy duty extras will allow Lumi to continue to work smoothly for many years.









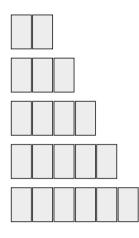


All Lumi Windows are fitted with restrictor stays to ensure safe operation.


As with all Apeer products, the Lumi collection comes with a 10 year guarantee to cover structural, mechanical and colour.

Bi-Fold Doors

Lumi bi-folds might look like and behave like Lumi windows and doors, but they work slightly differently. Their 62mm triple glazed insulated glass unit is structurally bonded to a twin seal thermally broken aluminium frame with insulating foam inserts. However, they are one of the most energy efficient bi-folds on the market with excellent U-values. And they have achieved burglar resistance of WK/RC (DIN EN 1627) with Schüco multi point lock system with shoot bolts.



The Lumi Bi-Fold doors are available in 2, 3, 4, 5 & 6 door combinations.



U-value = 1.3 w/m²k, 5000mm x 2200mm (Soft coat and argon gas filled).







For **external** finishes see page 9 For **internal** finishes see page 19



All Bi-Fold doors open outwards.





U-value = 0.8843 w/m²k, 1800mm x 2150mm (Soft coat and argon gas filled).



French doors open inwards.



Due to the different materials used in the ceramic fused colour glass border and the glass-fibre profiles and doors a variation in colour shading is to be expected.





Fully Glazed Entrance Door



U-value = 0.9891 w/m²k, 1300mm x 2150mm (Soft coat and argon gas filled).






Due to the different materials used in the ceramic fused colour glass border and the glass-fibre profiles and doors a variation in colour shading is to be expected.



For **external** finishes see page 9 For **internal** finishes see page 19





As you would expect from Apeer, the manufacturers of some of the most advanced glass-fibre reinforced doors on the market, Lumi doors are an impressive addition to the Lumi range. Available fully or partially glazed, every Lumi door comes with police approved, "secured by design" anti-pick, anti-bump, anti-drill and anti-snap Kitemarked cylinder lock barrels as standard. Plus, our triple glazing provides so much insulation against the cold that they have achieved an enviable A rating in energy conservation.





Composite Entrance Doors

LD2 Black



U-value = 0.6101 w/m²k, 1300mm x 2150mm (Soft coat and argon gas filled).

Composite Entrance Doors

LD5 Light Grey




U-value = $0.7235 \text{ w/m}^2\text{k}$, 1300mm x 2150mm (Soft coat and argon gas filled).

Composite Entrance Doors

LD0 Anthracite Grey



U-value = $0.5816 \text{ w/m}^2\text{k}$, 1300mm x 2150mm.





From their Co. Antrim headquarters, Apeer design, manufacture and supply some of the industry's most advanced windows and doors. Perhaps best known for their range of energy efficient, highly secure, low maintenance composite doors, Apeer is respected as a pioneer in the door and glazing markets.

www.apeer.co.uk/lumi

Woodside Industrial Estate Woodside Road Ballymena, Co. Antrim Northern Ireland BT42 4HX

T: 08456 729 333 T: 04825 632 200 (ROI) sales@apeer.co.uk

Apeer is a registered brand of New World Developments Ltd.

New World reserves the right to make alterations to any of the featured products without prior notice.